

SH-MAG

TWO WAY WIRELESS
MAGNETIC DOOR/WINDOW CONTACT



INSTRUCTION MANUAL P/N 7103358 A

PRODUCT FEATURES

The SH-MAG is an advanced, fully supervised low-current wireless magnetic door/window contact that includes a FW2 transceiver for reliable system operation.

- Freewave2™ Two Way ISM
- GFSK with 5 frequencies & LBT
- Ultra Low current consumption
- · Immunity to attenuation feature
- Powered by 2 Lithium batteries 1.5V Size AAA
- Contact Open/Close transmission
- Tamper Open/Close transmission
- Battery life up to 5 years
- Operating Frequencies: 868-869MHz / 916-917MHz
- Event Transmission:

Alarm

Tamper Open/Close

Supervision

Battery status

- · Bi-Color LED indications
- Up to 500m transmission range in open space
- · Remotely configurable

DETECTOR OPENING

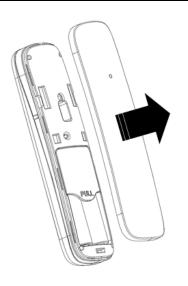


Figure 1
Pull out the detector cover

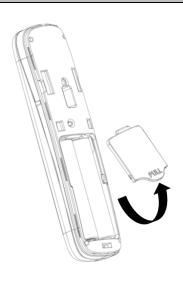


Figure 2
Remove the batteries cover

BATTERIES INSERTION

Figure 3

Batteries can be replaced by the user Battery type: 2 Energizer L92 Lithium battery 1.5V Size AAA

DETECTOR MOUNTING

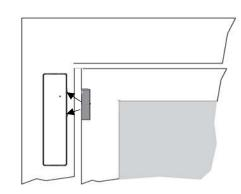


Figure 4

Place the Magnet unit near this marking

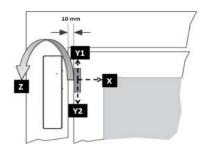


Figure 5

Basic installation at 10mm between FW2-Mag and Magnet Unit.

Configurations	Axis	Removal Distance (cm)	Approach Distance (cm)
Wood	Х	1.5	1.5
	Υ	1	1.4
	Z	3	2.9
Iron	Х	1	1
	Y	2	1.8
	Z	2.3	2.2

LEARNING PROCESS

For pairing process, please refer to your control panel instructions.

To pair your device with Shepherd™ panel, please proceed as follows:

- 1. Enter in installing mode via the "Installer Webpage"
- 2. Go to "Zones" and select the zone you want to learn
- 3. Enter the unique radio device ID, and then send the configuration to the control panel
- 4. Place a battery as instructed in Figure 3 and wait until the Red LED stops blinking.
- 5. The device should register to the Control Panel.
- 6. When registration process is successfully completed, the Green LED will constantly light ON for 3 seconds and then turn OFF.
- If registration process failed, the Red LED will blink. Remove the battery, wait for few seconds (~10sec) and repeat the learning process.

DETECTOR TESTING

Motion Transmission Test

Removing and placing of magnet unit enables the alarm transmission test feature.

Check that the transceiver unit indicates at least 2 events - one for removing and one for placing the magnet.

To check this function it is necessary to verify that the FREEWAVE2 control panel displays the following massage:

Zone # X Open

Tamper Transmission Test

Pressing and releasing the tamper (push button) enables the TAMPER transmission test feature.

Verify the Control Panel indicates "Zone Tamper open" and Red LED is ON.

EVENT TRANSMISSION

SUPERVISION - A periodical transmission (configurable) indicating detector's presence.

ALARM - Alarm transmission triggered by the device indicating opening detection. The Red LED will blink once.

LOW BAT - Whenever the battery reaches the low level (3V), a Battery Low signal will be sent. When Battery level drops below Cut Off level (2.7V) the device will stop functioning and the Red LED will blink for 10 seconds and then turned Off

TAMPER - Whenever the cover is removed from the device or the device is tear off from the wall, a message will be transmitted with "Tamper ON" signal. When cover will be returned a "Tamper OFF" signal will be transmitted.

BATTERY REPLACEMENT

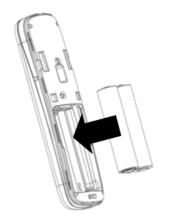


Figure 5 CAUTION

The battery must be replaced by

2 Energizer L92 Lithium batteries AAA 1.5V

RISK OF EXPLOSION IF BATTERY IS REPLACED BY DIFFERENT TYPE / MODEL.

> DISPOSE USED BATTERY ACCORDING TO ITS INSTRUCTIONS

SPECIFICATION

Protocol

Detection Method Magnetic Field Sensor Freewave2™ Two Way ISM Communication GFSK with 5 frequencies & LBT

Operating 868-869MHz / 916-917MHz Frequencies

Identification Unique ID serial number - 24 bit

Alarm, Tamper, Supervision, **Events Transmission** Low Bat, Keep Alive.

7 min by default Supervision Time

(configurable between 1 to 30 min)

Transmission Range 500m in open space

2 Energizer L92 Lithium Battery

batteries AAA 1.5V

Battery life Up to 5 years

Standby ~5 μA

Receive mode ~24 mA Current Transmit mode ~50 mA

Transmit power <14dBm Consumptions

Low Bat 3V Cut Off 2.7V

Tamper Switch Front Cover Removal

Operating

-10°C to +55°C temperature

Dimensions 100mm x 26mm x 16mm

Weight (incl. battery) 50ar

STANDARDS APPROVALS

The SH-MAG conforms to the essential requirements set out by:

- RED directive:2014/53/EU EMC directive: 2014/30/EU
- Low Voltage directive: 2014/35/EU

Harmonized Standards applicable to this products are:

- FN300220-2
- EN300220-1
- EN301489-3 EN301489-1
- FN50130-4
- EN61000-6-3
- EN60950-1
- EN50131-6
- EN50130-5
- EN50131-5-3

Security Grade 2 Environmental Class II

Additional Standards and Directives applicable to this product are:

- RoHS directive: 2002/95/EC
- EN50131-2-6

Security Grade2, Environmental Class II Power supply Type C







WARRANTY POLICY CERTIFICATE

Crow warrants these products to be free from defects in materials and workmanship under normal use and service for a period of 24 months from the last day of the week and year whose numbers are printed on the printed circuit board inside these products

Subject to the provisions of this Warranty Certificate, during the Warranty Period, Crow undertakes, at its sole discretion and subject to Crow's procedures, as such procedures are form time to time, to repair or replace, free of charge for materials and/or labor, products proved to be defective in materials or workmanship under normal use and service. Repaired products shall be warranted for the remainder of the original Warranty Period.

All transportation costs and in-transit risk of loss or damage related, directly or indirectly, to products returned to Crow for repair or replacement shall be borne solely by the Purchaser This Warranty Certificate does not cover products that is defective (or shall become defective) due to: (a) alteration of the products (or any part thereof) by anyone

other than Crow; (b) accident, abuse, negligence, or improper maintenance; (c) failure caused by a product which Crow did not provide; (d) failure caused by software or hardware which Crow did not provide; (e) use or storage other than in accordance with Crow's specified operating and storage instructions. There are no warranties, expressed or implied, of merchantability or fitness of the products for a particular purpose or otherwise, which extend beyond the description on the face hereof.

This limited Warranty Certificate is the Purchaser's sole and exclusive remedy against Crow and Crow's sole and exclusive liability toward the Purchaser in connection with the products, including without limitation - for defects or malfunctions of the products. This Warranty Certificate replaces all other warranties and liabilities, whether oral, written, (non-mandatory) statutory, contractual, in tort or otherwise.

In no case shall Crow be liable to anyone for any consequential or incidental damages (inclusive of loss of profit, and whether occasioned by negligence of the Crow or any third party on its behalf) for breach of this or any other warranty, expressed or implied, or upon any other basis of liability whatsoever. Crow does not represent that these products can not be compromised or circumvented; that these products will prevent any person injury or property loss or damage by burglary, robbery, fire or otherwise; or that these products will in all cases provide adequate warning or protection

Purchaser understands that a properly installed and maintained product may in some cases reduce the risk of burglary, fire, robbery or other events occurring without providing an alarm, but it is not insurance or a guarantee that such will not occur or that there will be no personal injury or property loss or damage as a result. Consequently, Crow shall have no liability for any personal injury; property damage or any other loss based on claim that these products failed to give any warning. If Crow is held liable, whether directly or indirectly, for any loss or damage with regards to these products, regardless of cause or origin, Crow's maximum liability shall not in any case exceed the purchase price of these products, which shall be the complete and exclusive remedy against Crow



sales@crow.co.il support@crow.co.il

www.thecrowgroup.com

These instructions supersede all previous issues in circulation prior to December 2017